2444 SQ. FT.

Square footage includes finished basement

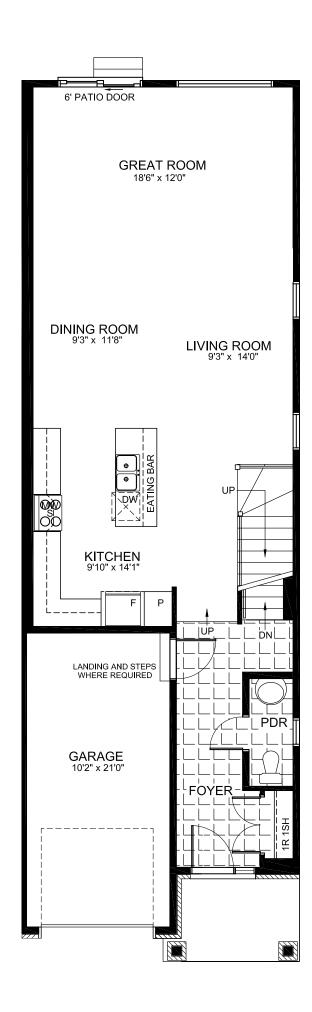
ELV A

3+ <u>b</u>

2^{.5}+ =

GROUND





2444 SQ. FT.

Square footage includes finished basement

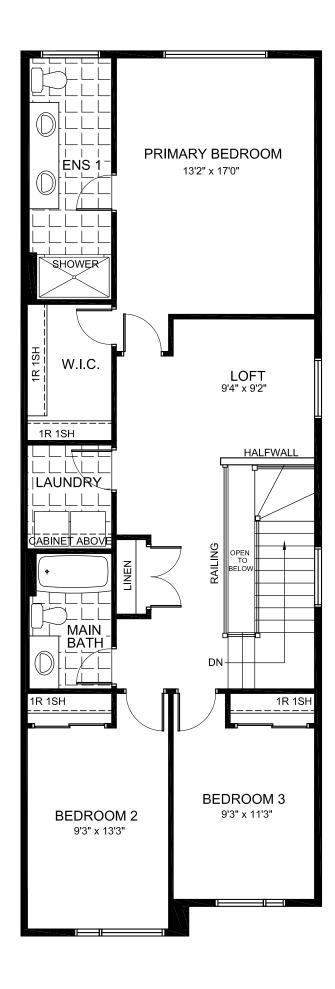
ELV A

3+ |=

2^{.5}+

SECOND





2444 SQ. FT.

Square footage includes finished basement

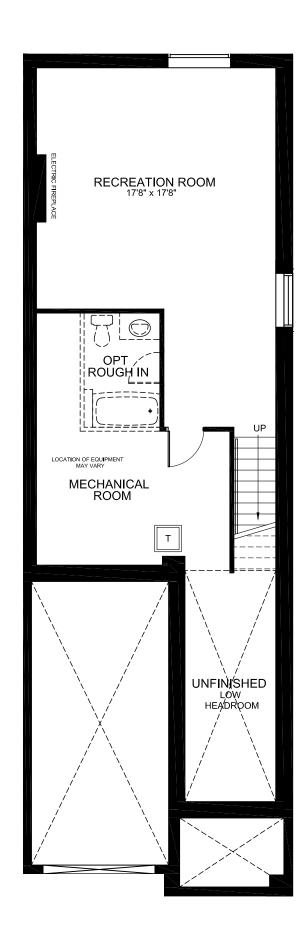
ELV A

3+ <u>b</u>

2^{.5}+

BASEMENT

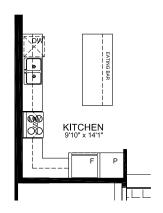




OPTIONAL ENSUITE

TUB TUB ENS 21 ENS 21 W.I.C.

OPTIONAL KITCHEN



OPTIONAL 4 BDRM



2444 SQ. FT.

Square footage includes finished basement

ELV A

3+

2^{.5}+

OPTIONS



2444 SQ. FT.

Square footage includes finished basement

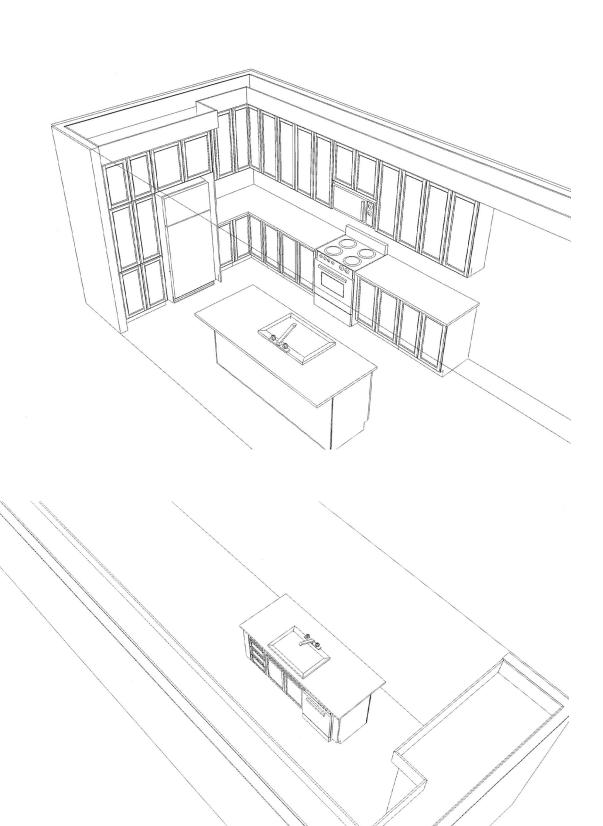
ELV A

3+ 🛌

2^{.5}+

STANDARD KITCHEN LAYOUT





2444 SQ. FT.

Square footage includes finished basement

ELV A

3+ 🛌

2^{.5}+

OPTIONAL KITCHEN LAYOUT



