2980 SO ET

finished basement

**ELV** A

4+

2<sup>.5</sup>+ ⊕

LOT SIZE 35'

**MAIN** 





2980 SQ. FT.

Square footage includes finished basement

ELV A

4+ ==

2<sup>.5</sup>+

LOT SIZE 35'

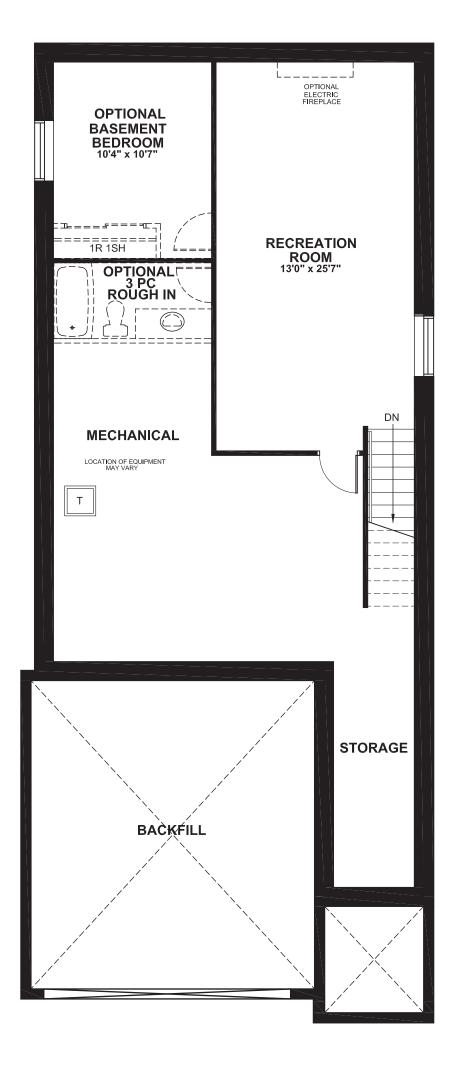
**SECOND** 








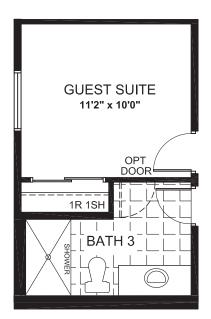
**BASEMENT** 



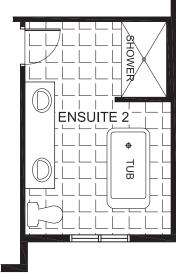
### OPTIONAL EXTENDED RECREATION ROOM



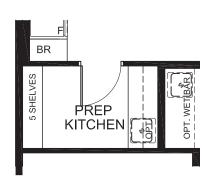
### OPTIONAL GUEST SUITE WITH BATH 3



### OPTIONAL ENSUITE



### OPTIONAL PREP KITCHEN



### **2980** SQ. FT.

finished basement

### **ELV A**





LOT SIZE 35'

### OPTIONAL 5TH BEDROOM WITH BATH 2



### **OPTIONS**

